



Product Features:

- 1. High brightness and maintained high luminous flux, with exceptional light control capability.
- 2. Prcise light distribution, glare prevention,
- 3. Low light decay, and ultra-high reliability.
- 4. Extra-long lifespan (5-year warranty) COB light source, more than 60% energy-saving compared to traditional fixtures at the same illuminance Ultra-low light decay (luminous flux maintenance rate above 90% within 5 years)
- 5. Superb protection (professional waterproof connectors and special sealing structure, IP67 waterproof and dustproof, suitable for high-temperature, high-humidity, high-dust, and other special areas)
- 6. Adopts high borosilicate glass lens material to ensure long-term usage without yellowing.

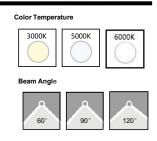
COB HIGH POWER SURFACE MOUNTED LED DOWN LIGHT 50W

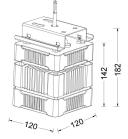
ADHESi N ®



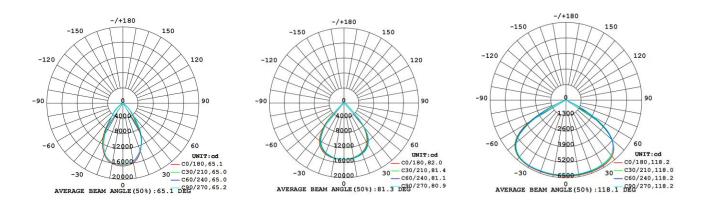
Specifications

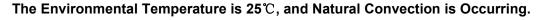
Power: 50W Material: Aluminum Optical Accessories: Lens Driver: Built-in Input Voltage: 100-277V ~ 50/60Hz Power Factor: 2 0.9 Operating Temperature: -40°C~+55°C, -40°F~+131°F LED Lifetime: ≥85,000hrs Driver Lifetime: ≥50,000hrs Warranty: 5 years

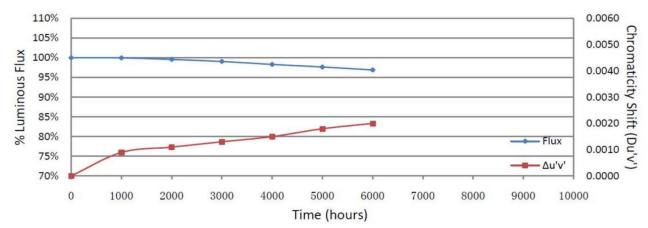




Model No.	Power	Luminous Flux	Luminous Efficacy	Color Temperature	CRI	Beam Angle	Driver	Warranty
	(W)	(Im)	(Im/W)	(K)	(Ra)	(°)		(Years)
AD-TD0150W	50W	7000	140	2700K-6500K	≥80	60	With	5 Years
AD-TD0150W	50W	7000	140	2700K-6500K	≥80	90	With	5 Years
AD-TD0150W	50W	7000	140	2700K-6500K	≥80	120	With	5 Years







IP67

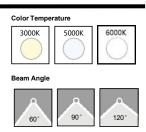
COB HIGH POWER SURFACE MOUNTED LED DOWN LIGHT 100W ADHESi IN ®



Specifications

Power: 100W Material: Aluminum Optical Accessories: Lens Driver: Built-in Input Voltage: 100-277V ~ 50/60Hz Power Factor: ≥ 0.9 Operating Temperature:-40°C~+55°C-40°F~+131°F LED Lifetime: ≥ 85,000hrs Driver Lifetime:≥ 50,000hrs Warranty: 5 years

CE

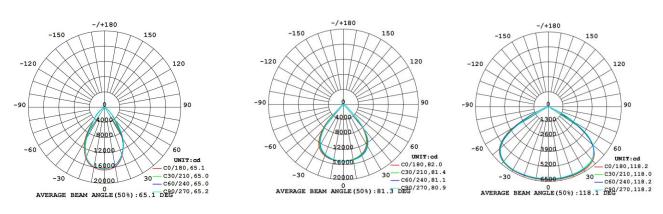


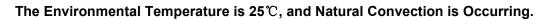
Model No.	Power	Luminous Flux	Luminous Efficacy	Color Temperature	CRI	Beam Angle	Driver	Warranty
	(W)	(Im)	(Im/W)	(K)	(Ra)	(°)		(Years)
AD-TD01100W	100W	14000	140	2700K-6500K	≥80	60	With	5 Years
AD-TD01100W	100W	14000	140	2700K-6500K	≥80	90	With	5 Years
AD-TD01100W	100W	14000	140	2700K-6500K	≥80	120	With	5 Years

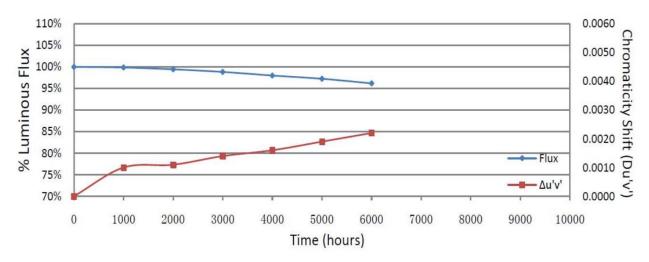
LM80 LM80

Light Distribution Curve

.....







COB HIGH POWER SURFACE MOUNTED LED DOWN LIGHT 150W


ADHESi N[®]



....

Specifications

Power:150W Material: Aluminum Optical Accessories: Lens Driver: Built-in Input Voltage: 100-277V ~ 50/60Hz Power Factor: ≥ 0.9 Operating Temperature: -40°C~+55°C, -°F~+131°F LED Lifetime: ≥ 85,000hrs Driver Lifetime:≥ 50,000hrs Warranty: 5 years



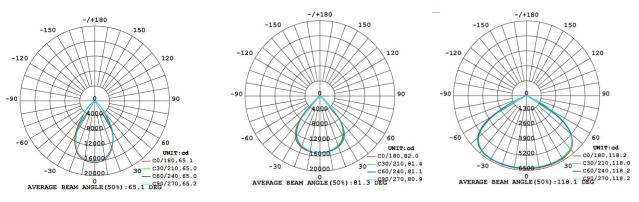


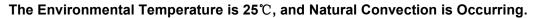


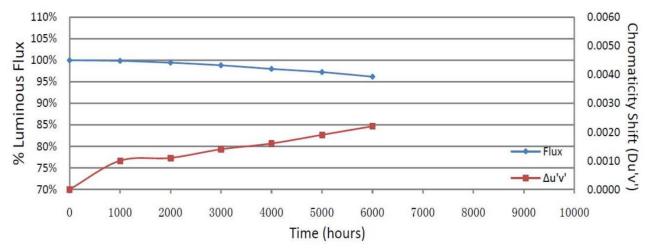
C€ IP65 LM80

	т	Ţ
	242	282
	-	
120 120		

Power	Luminous Flux	Luminous Efficacy	Color Temperature	CRI	Beam Angle	Driver	Warranty
(W)	(lm)	(Im/W)	(K)	(Ra)	(°)		(Years)
150W	21000	140	2700K-6500K	≥80	60	With	5 Years
150W	21000	140	2700K-6500K	≥80	90	With	5 Years
150W	21000	140	2700K-6500K	≥80	120	With	5 Years
	(W) 150W 150W	Flux (W) (Im) 150W 21000 150W 21000	Flux Efficacy (W) (Im) (Im/W) 150W 21000 140 150W 21000 140	Flux Efficacy Temperature (W) (Im) (Im/W) (K) 150W 21000 140 2700K-6500K 150W 21000 140 2700K-6500K	Flux Efficacy Temperature (W) (Im) (Im/W) (K) (Ra) 150W 21000 140 2700K-6500K ≥80 150W 21000 140 2700K-6500K ≥80	Flux Efficacy Temperature Angle (W) (Im) (Im/W) (K) (Ra) (°) 150W 21000 140 2700K-6500K ≥80 60 150W 21000 140 2700K-6500K ≥80 90	Flux Efficacy Temperature Angle (W) (Im) (Im/W) (K) (Ra) (°) 150W 21000 140 2700K-6500K ≥80 60 With 150W 21000 140 2700K-6500K ≥80 90 With






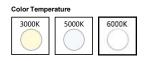


COB HIGH POWER SURFACE MOUNTED LED DOWN LIGHT 200W ADHESI





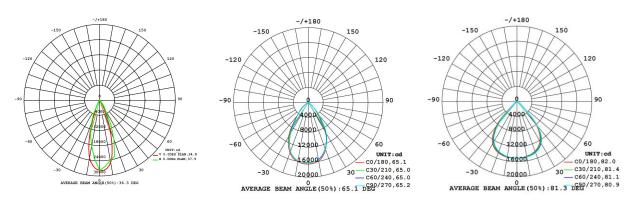
Specifications
Power:200W Material: Aluminum Optical Accessories: Lens Driver: Built-in Input Voltage: 100-277V ~ 50/60Hz Power Factor: ≥ 0.9 Operating Temperature: -40°C~+55°C, -40°F~+131°F LED Lifetime: ≥ 85,000hrs Driver Lifetime: ≥ 50,000hrs Warranty: 5 years

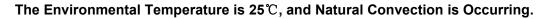


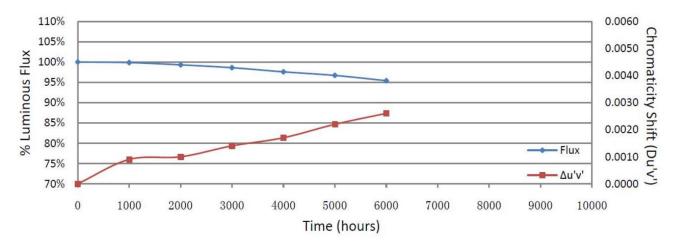


C€ IP65 LM80

Model No.	Power	Luminous Flux	Luminous Efficacy	Color Temperature	CRI	Beam Angle	Driver	Warranty
	(W)	(lm)	(Im/W)	(K)	(Ra)	(°)		(Years)
AD-TD01200W	200W	28000	140	2700K-6500K	≥80	30	With	5 Years
AD-TD01200W	200W	28000	140	2700K-6500K	≥80	60	With	5 Years
AD-TD01200W	200W	28000	140	2700K-6500K	≥80	90	With	5 Years





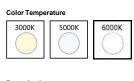


COB HIGH POWER SURFACE MOUNTED LED DOWN LIGHT 250W

ADHESi N[®]

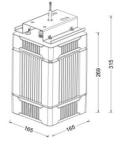


Specifications Power: 250W Material: Aluminum Optical Accessories: Lens Driver: Built-in Input Voltage: 100-277V ~ 50/60Hz Power Factor: ≥ 0.9 Operating Temperature: -30°C~+55°C, -22°F~+131°F LED Lifetime: ≥ 85,000hrs Driver Lifetime:≥ 50,000hrs Warranty: 5 years





C€ IP65 LM80



Model No.	Power	Luminous Flux	Luminous Efficacy	Color Temperature	CRI	Beam Angle	Driver	Warranty
	(W)	(lm)	(Im/W)	(K)	(Ra)	(°)		(Years)
AD-TD01250W	250	35000	140	2700K-6500K	≥80	30	With	5 Years
AD-TD01250W	250	35000	140	2700K-6500K	≥80	60	With	5 Years
AD-TD01250W	250	35000	140	2700K-6500K	≥80	90	With	5 Years

